



### The CC-Link Partner Association (CLPA) is a world leader in developing a truly open industrial network that accelerates the construction of smart factories.

CC-Link Family- the first field network from Japan and Asia.

CLPA has acquired ISO and IEC international standards for its open network family and grown into a global standard in manufacturing.

In order to accelerate the construction of smart factories utilizing IIoT, CLPA has launched the world's first open industrial network "CC-Link IE TSN" using TSN (Time-Sensitive Networking), an expansion of standard Ethernet.

In response to the growing market demand for a wide range of devices in manufacturing sites, high-performance drive equipment, and protocol implementations for various types of equipment and applications, CLPA will provide a variety of development methods and develop truly open industrial networks on a global scale.



#### Message

Information and communication technology has fundamentally changed our daily lives and industrial activities. Various activities, which used to be performed by human-to-human communication or document sharing, are now performed by digitalized methods and in an automated/autonomous manner. The production process now integrates many different lifecycle tasks. These include direct physical production activities, business processes, supply chains, after sales service and take back/recycling. Key to this integration is information and communication technologies. By flexibly combining complementary activity in related enterprises, new industrial sectors are emerging. With key words such as "Smart manufacturing" or "Cyber-physical production systems", many projects from new industrial revolutions are being promoted in industrially advanced countries. Developing countries are also rapidly catching up on such trends.

One of the important factors for the drastic changes in production is the spread of information and communication infrastructure. This consists of industrial information networks connected to enterprise information networks. Hence the integration and utilization of comprehensive data about production assets is made possible. These assets may include equipment, materials, parts, products, manufacturing technology and environment. Such industrial information networks of production assets become indispensable infrastructure for advanced manufacturing.



Supreme Advisor Fumihiko Kimura Faculty of Science and Engineering, Department of Mechanical Engineering Professor emeritus of Tokyo University Doctor of Engineering

C. Kimme

To realize such an industrial information network in practical and meaningful scale and cost, it must be an open and standardized network which can be shared and utilized across the boundary of individual enterprises. Versatile functional requirements with respect to communication speed, data volume, network control methods and network complexity, etc. are also desirable. Finally, continuing development works should be performed to seek higher functionalities.

The CLPA has addressed these requirements for an open and standardized industrial network. This was begun with the CC-Link open fieldbus. Ethernet-based CC-Link IE followed, and high-performance CC-Link IE TSN was recently introduced. The CLPA will continue to respond to the ever expanding demands for advanced industrial networks. In this way, the CC-Link Family of open networks will contribute to the development of future advanced manufacturing systems.

### CLPA, the organization promoting open networks as well as your business partner.

### Support vendors and users in the global promotional activities of the CC-Link Family.

Under the motto "CC-Link, the open field network, will become world's de facto standard", CLPA was established in November 2000. Ever since, the Board of Directors, Marketing Task Force and Technical Task Force have joined forces to help vendors to develop compatible products and users to build open FA systems.

- © The Board of Directors consisting of ten firms operates the CLPA and decides on major association issues.
- Increase partner membership and adoption of the CC-Link Family.

### **Marketing Task Force**

Oversees a wide variety of promotional activities world wide, including fairs, conferences, seminars, advertising programs, social media and other activities.

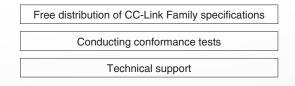
© Focuses on management of related technology and coordinates provision of information to members and outside standard-setting organizations.

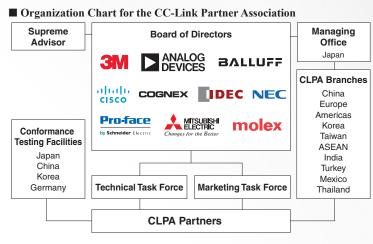
#### **Technical Task Force**

Develops new specifications for the CC-Link Family, including "CC-Link IE TSN", the first open industrial Ethernet to support TSN technology. Also develops technical materials such as installation manuals as well as conformance test specifications and addresses various technical issues.

### Get the membership of CLPA. The partners can develop business opportunities by receiving services such as support for developing compatible products.

The member firms are entitled to obtain the most up-to-date technical information and CC-Link Family specifications for free. In addition, support for conformance tests that are essential to establishing reliability is available at various stages of developing compatible products.











■ Click here to apply for membership https://www.cc-link.org/en/clpa/members/index.html



### ■ Rights and Fees by Membership Category

Rights & Fees/Membership			Registered Member	Regular Member	Executive Member	Board Membe
Annual Fees Amount of money in ( ) shows monthly fees for intermediate enrollment.			Not charged (free)	100,000 yen (9,000 yen)	200,000 yen (18,000 yen)	1 million yen (84,000 yen)
Initial Fee			Not charged (free) 1 millio		1 million yen	
The right to obtain the CC-Link Family specifications free of charge			Yes			
The right to use SLMP technology			Yes			
The right to use the CC-Link Family technology			No Yes			
Conformance Test Fees (per product)	CC-Link IE TSN	Master/Local Station     Remote Station     Development tool     IESMAP	. N/A	100,000 yen	50,000 yen	Not charged (included in annual fees)
	CC-Link IE Safety	- IESMAF - IESSLP - Development tool		300,000 yen	200,000 yen	
	CC-Link IE Field Network Basic	- Master/Remote Station - Development tool		Not Charged (free)	Not Charged (free)	
	CC-Link IE Field Network	Master/Local Station     Intelligent Device Station     Development tool		400,000 yen	300,000 yen	
	CC-Link IE Control Network	Normal Station     Control Station     Development tool		400,000 yen	300,000 yen	
	CC-Link/LT	Master Station     Remote I/O Station     Cable     Development tool		300,000 yen	200,000 yen	
	CC-Link	- Remote Device Station - Remote I/O Station - Cable - Development tool		300,000 yen	200,000 yen	
		Master/Local Station     Intelligent Device Station     Development tool		400,000 yen	300,000 yen	
Recommended -wiring Product Test Fees (per product)	CC-Link IE TSN	- Cables - Connectors - Switches, etc.		100,000 yen	50,000 yen	
	CC-Link IE Field Network	- Cables - Connectors - Switches, etc.		150,000 yen	100,000 yen	
	CC-Link IE Control Network	- Cables - Media converters, etc.		150,000 yen	100,000 yen	
Tool Test Fees (per product)	CC-Link IE TSN	- Software etc.		100,000 yen	50,000 yen	
The right to use the CC-Link Family logo			No*1		Yes	
Technical support			No	Yes Yes		
Publishing products in home page/Electronic Partner Product Catalog (No charge)			No	Yes		
Promotion at fairs Information about events			No Yes			

<sup>\*1</sup> As long as it does not conflict with the rights of other partners, you may use the logo for promotional purposes only

### Leveraging the forces of partner firms around the world, the CC-Link Family will take another giant step forward.

MITSUBISHI ELECTRIC MECHATRONICS SOFTWARE CORPORATION

MITSUBISHI ELECTRIC MICRO-COMPUTER APPLICATION SOFTWARE COMPANY LIMITED

MITSUBISHI ELECTRIC SYSTEM & SERVICE CO., LTD.

CC-Link Family...making the next leap forward with CLPA Partners!

	T		
Board of Directors ANALOG DEVICES	BALLUFF CISCO COGNEX IDEC	Pro-face by Schneider License Changes for the Better MOLEY	
A&D Co., Ltd.	ENDO KOGYO Co.,Ltd.	Japan Quality Assurance Organization (JQA)	
ABB K.K.	ESPEC TEST SYSTEM CORP	Japan Telegartner Ltd.	
Advanet Inc.	ESTIC CORPORATION	JCC Co., Ltd.	
Advantech Japan Co., Ltd.	FANUC LTD	JEL SYSTEM CO., LTD	
AGC Inc.	Fortinet Japan K.K.	JFE Plant Engineering Co., Ltd.	
Ailes Electronic Industry CO., LTD	Fortive ICG Japan Co., Ltd.	JMACS Japan Co., Ltd.	
Allied Telesis K.K.	FUJI CONTROLS COMPANY LIMITED	JTEKT CORPORATION	
ALPHA SYSTEMS CO.,LTD	FUJI ELECTRIC CABLE CO.,LTD.	K.C.C. SHOKAI LIMITED	
ALPSystems Co.,Ltd	Fuji Electric Co., Ltd	Kawasaki Heavy Industries, LTD.	
Altima Corp.	Fuji Electric F-Tech Co., Ltd.	KEYENCE Corporation	
ANYWIRE CORPORATION	Fujikin Incorporated	KITAZAWA ELECTRIC WORKS CO., LTD.	
Asahi Enterprise Corporation	Fukushima SiC Applied Engineering Inc.	KKTFF Fluke Networks	
ASKA CORPORATION	GIKEN INDUSTRIAL CO., LTD.	KOGANEI CORPORATION	
ATEQ K.K.	HAKARU PLUS CORPORATION	KOYOELECTRONICS INDUSTRIES CO.,LTD.	
Azbil Corporation	Hakko Electronics Co., Ltd	KURAMO ELECTRIC CO., LTD	
B&PLUS KK	Harmonic Drive Systems Inc.	KYOEI ELECTRIC CO.,LTD	
BL AUTOTEC, LTD.	HARTING JAPAN	KYOWA ELECTRONIC INSTRUMENTS CO., LTD.	
BROTHER INDUSTRIES LTD	HERUTU ELECTRONICS CORPORATION	M-System Co., Ltd.	
C.D.N CORPORATION	Hirata Corporation	M2M craft Co., Ltd.	
CANON ANELVA CORPORATION	Hirose Electric Co., Ltd.	Magnescale Co., Ltd.	
CHINO CORPORATION	Hirschmann Automation and Control KK.	MARS TOHKEN SOLUTION CO. LTD.	
Chiyoda Co., Ltd	Hitachi Industrial Equipment Systems Co., Ltd.	Matsusada Precision Inc.	
CHUO SEISAKUSHO, LTD.	Hitachi Metals, Ltd.	MEIDENSHA CORPORATION	
CITIZEN FINE DEVICE CO., LTD.	Hivertec,inc.	MEIRYO TECHNICA CORPORATION	
CKD Corporation	HMS INDUSTIRAL NETWORKS	MicroTechnica Co., Ltd.	
CKD NIKKI DENSO CO., LTD.	HOKUYO AUTOMATIC CO., LTD.	Minebea Intec GmbH	
CONTEC CO.,LTD	HORIBA STEC Co., Ltd.	Minebea Mitsumi Inc.	
Corning International K.K.	IAI Corporation	MISUMI Corporation	
CORRENS CORPORATION	IAR Systems AB	MITSUBISHI ELECTRIC CORPORATION	
Dai-ichi Dentsu Ltd.	IDEC Corporation	MITSUBISHI ELECTRIC ENGINEERING COMPANY LIM	
DAIICHI ELECTRONICS CO., LTD	igus k.k.	Mitsubishi Electric FA Industrial Products Corpora	
DENSO WAVE INCORPORATED	IHI Corporation	Mitsubishi Electric Information Network Corpora	

**International Laboratory Corporation** 

JANOME SEWING MACHINE CO., LTD.

ITOH DENKI CO., LTD.

**Diatrend Corporation** 

Dyadic Systems Co.,Ltd.

DYDEN CORPORATION

Mitsubishi Electric TOKKI Systems Corporation

ROBOTEC Inc.

TOGAMI ELECTRIC MFG. CO., LTD

Mitutoyo Corporation

SANSHA ELECTRIC MFG. CO.,LTD.

**Toho Technology Corporation** 

MTT Corporation

SANTEST CO., LTD

**Toshiba Schneider Inverter Corporation** 

Nabeya Bi-tech Kaisha

Sanyo Machine Works. Ltd.

TOYO ELECTRIC CORPORATION

NACHI-FUJIKOSHI CORP.

Sasaki Sekkei Co., Ltd.

TOYO ELECTRIC MFG. CO.,LTD.

NADA ELECTRONICS, LTD

Schneider Electric Japan Holdings Ltd.

TOYOGIKEN CO., LTD.

NADEX Co., Ltd.

Seidensha Electronics co., ltd.

Trend Micro Incorporated.

NEC Corporation

SEIKO EPSON CORPORATION

Tyco Electronics Japan G.K.

Net One Systems Co., Ltd.

Sekisui Jushi Cap-Ai System Co.,Ltd.

UNION DENSHI WORKS CO., LTD.

NICHIDEN SHOKO CO.,LTD.

Servoland Corporation

**Unipulse Corporation** 

Nichigoh communication electric wire co., Ltd.

**Sharp Corporation** 

UNITEC Corp.

Nippon Dempa Co., Ltd

SHIBAURA MACHINE CO., LTD.

Valcom Co.,LTD.

NIPPON DENKI KENKYUSHO CO., LTD.

SHIMADEN CO., LTD.

Wago Company of Japan, Ltd.

Nippon Seisen Cable, Ltd.

Yamaha Corporation

NISSEI ELECTRIC CO.,LTD.

Shimafuji Electric Incorporated SHINKO TECHNOS CO.,LTD

YAMAHA MOTOR CO., LTD.

NITTA CORPORATION

SHOEI Electric Co., Ltd.

YAMATO SCALE CO., LTD.

NKE CORPORATION

SINKA JAPAN CO.,LTD.

,

NSD Corporation

SMC CORPORATION

Yokogawa Electric Corporation

YASKAWA ELECTRIC CORPORATION

NSK Ltd.

Soft Servo Systems, Inc.

YOSHINOGAWA ELECTRICWIRE&CABLE

NTT Communications Corporation

NUSCO CO.,LTD.

 ${\bf STMicroelectronics}~{\bf K.K.}$ 

YOSIO ELECTRONIC COMPANY

ZUKEN ELMIC,INC.

OKANO CABLE Co.,Ltd.

Surpass Industry Co., Ltd.

.

Oki Electric Cable Co., Ltd.

TACHIBANA ELETECH CO., LTD.

Sumitomo Heavy Industries, Ltd.

**OMRON Corporation** 

TAIYO CABLETEC CORPORATION

ONTEC CO.,LTD.

orientalmotor

TAIYO ELECTRIC CO.,LTD.

OPTEX FA CO..LTD.

TAIYO,LTD.

TAKEBISHI CORPORATION

Palo Alto Networks k.k

Takikawa Engineering Co., Ltd.

panasonic Industrial Device SUNX Co

TAMADIC Co., Ltd.

PEPPERL+FUCHS K.K.

TAMAGAWA SEIKI CO., LTD.

Phoenix Contact K.K

AMAGAWA SEIKI CO., L

PRE-TECH CO., LTD.

TEAC Corporation

Technical & Try CO., LTD

REJ Co., Ltd

TECHNO Co., Ltd.

Renesas Electronics Corporation

TESSERA TECHNOLOGY INC.

RKC INSTRUMENT INC.

THK CO.,LTD.

Alphabetical listing by company name for Regular Members and above (as of April 2021)

### The CLPA's commitment to advancing the CC-Link Family betters manufacturing sites around the world.

These figures are self-explanatory about the development and growth on the global level.

Many member firms come crossing the borders to join the CC-Link Partner Association.

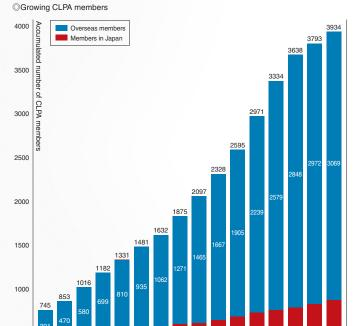
Though starting with only 134 member firms when established, currently CLPA has over 3,900 corporate members worldwide in financial year 2020 (as of the end of March 2021). The overseas firms account for as much as 80 % of the memberships, providing solid evidence that the world has recognized that the CC-Link Family have

become true global standards.

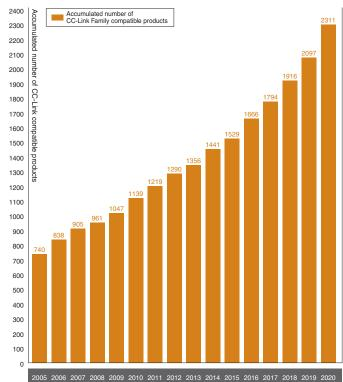
A line of diversified CC-Link Family compatible products, as many as the number of user voices.

OIncrease in number of CC-Link compatible products

With the increasing number of vendor firms joining the CC-Link Partner Association, the accumulated number of CC-Link Family compatible products is now over 2311 models. Partner companies also receive the benefit of their products being promoted in various CC-Link Partner Association activities free of charge, including the Electronic Partner Product Catalog.



2005 2006 2007 2008 2009 2010 2011 2012 2013 2014 2015 2016 2017 2018 2019 2020



### CC-Link, CC-Link Safety and CC-Link IE, ... The global acceptance of the first open industrial network from Japan continues.

As a key feature of our promotion and the best opportunities to exchange information with more vendors and users, CLPA participates in exhibitions in Japan and overseas. We will continue to actively participate in more trade shows and exhibitions of diversified industries to promote technical understanding of the future of manufacturing, CC-Link IE TSN.



Smart Manufacturing Forum 2019 (Guangzhou)



Smart Factory Automation World 2019



SPS2019

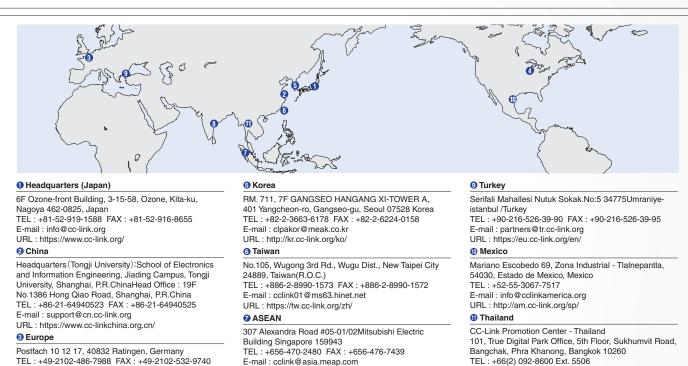


IIFES2019

500

### CLPA is a global operation with local offices in 11 regions worldwide. Each office works to increase the adoption of CLPA networks by device makers, machine builders and end-users operating in these regions.

CLPA's 11 global offices are located in Japan, China, Europe, North America, Korea, Taiwan, ASEAN, India, Turkey, Mexico and Thailand. These offices promote CC-Link Family technology and provide a wide range of services for CLPA members.



TEL: +49-2102-486-7988 FAX: +49-2102-532-9740 E-mail: partners@eu.cc-link.org

URL : https://eu.cc-link.org/en/

#### O North America

500 Corporate Woods Parkway, Vernon Hills, IL60061, USA TEL: +1-847-478-2647 FAX: +1-847-876-6611

E-mail: info@cclinkamerica.org URL: http://am.cc-link.org/en/

E-mail: cclink@asia.meap.com

URL: http://as.cc-link.org/en/

### (3) India

Emerald House, EL-3, J Block, M.I.D.C. Bhosari, Pune - 411 026, Maharashtra, INDIA TEL: +91-20-4624 2100 FAX: +91-20-4624 2200

E-mail: Clpa India@asia.meap.com URL : https://in.cc-link.org/en/

Fax: +66(2) 043-1231-33 E-mail: info@cclinkthailand.com URL: http://th.cc-link.org/th/

The CC-Link Family has been certified to conform to international standards. IEC Standards and SEMI Standards for the semiconductor and FPD industries, in addition to Japanese Industrial Standards, Chinese National Standards, ISO Standards, Korean National Standards and Taiwanese Standards. An established de facto standard in Japan, now it is now also recognized as a global standard. It meets the conventional requirements for open networks, communication compatibility and a diverse lineup of compatible products. In addition, it can drastically improve the production efficiency of manufacturing systems and applications. Its high technological level and ease of use are internationally appreciated.

### High-level Technology and Ease-of-Use From a Japanese de facto standard to a Global Standard

International Standard: ISO	ISO15745-5 : CC-Link published in January 2007		
	IEC61158, IEC61784-1: CC-Link published in December 2007		
International Standard: IEC	IEC61158, IEC61784-2: CC-Link IE Control, CC-Link IE Field published in August 2014		
International Standard: IEC	IEC61784-3-8 : CC-Link Safety published in June 2010		
	IEC61784-3-8 : CC-Link IE Safety published in August 2016		
	SEMI E54.12 : CC-Link published in July 2001		
SEMI Standard	SEMI E54.23 : CC-Link IE Field published in May 2013		
	SEMI E54.23 : CC-Link IE TSN published in May 2020		
	GB/Z 19760-2005 : CC-Link published in December 2005		
	GB/T 20299.4-6 Chinese BA (Building Automation) standard :		
The National Standards of the	CC-Link published in December 2006		
People's Republic of China:	GB/T 19760-2008 : CC-Link published in June 2009		
GB	GB/Z 29496.1.2.3-2013 : CC-Link Safety published in June 2013		
	GB/T 33537.1.2.3-2017 : CC-Link IE published in April 2017		
5.510	GB/Z 37085-2018 : CC-Link IE Safety published in December 2018		
Japanese Industrial Standards: JIS	JIS TR B0031 : CC-Link published in May 2013		
	KSB ISO 15745-5 : CC-Link published in March 2008		
Korean National Standards:	KSC IEC 61158/61784 : CC-Link published in December 2011		
KS	KSC IEC 61784-5-8 : CC-Link, CC-Link IE Control, CC-Link IE Field published in December 2014		
	KSC IEC 61784-3-8 : CC-Link IE Safety published in July 2018		
Taiwan Standards: CNS CNS 15252X6068 : CC-Link published in May 2009			

### Development flow for CC-Link Family compatible products.

The CC-Link Partner Association will support you from development to sales of CC-Link Family compatible products.

### Flow from development to sales of partner manufacturers



### Consider Development

Select the station type, certification class, development method, etc. It is possible to use various development methods provided by the corresponding development tool partner manufacturer.



### How to Become a Member

In order to develop and sell CC-Link Family compatible products, you must first become a regular member or higher of the CC-Link Partner Association.



### Development /Evaluation

We provide detailed designs of hardware and software for products to be developed.

### **Full support from CLPA!**

### **Development Support**



For those who are developing CC-Link family products for the first time, we can introduce you to development tool partners and provide individual technical support on development methods. CLPA also offers seminars for developers.

Provision of technical specifications and conformance test specifications



Provided free of charge by CLPA

- · Specifications for the Development of CC-Link Family Compatible Products
- · "Conformance Test Specification" for conformance testing of developed products

### Support at development tool partner manufacturers

### Consulting

In addition to consultation on product development, seminars sponsored by development tool partner manufacturers are also held. Please contact the manufacturer.

### Development Tool Sales/ Technical Support

Support for technical questions in the process of development. Please contact the manufacturers.



### **Do Conformance Tests**

The manufacturer's test and the association's test are taken for each model based on the "Conformance Test Specifications". To facilitate the conformance testing process, the CC-Link Partner Association has test centers available in Japan and overseas.

\*A certificate will be issued after a conformance test is passed.



### **Sales**

Products that have passed the conformance test can be sold as compatible products. If you wish to promote your product on the CLPA website, please register your product information on the Members website.

### **Conformance Test Application**



You can apply for the conformance test and check your progress from the Members website.

### **Testing Laboratory**

The member firms use the conformance test facilities to test CC-Link Family compatible products in various ways. The noise test, hardware test, software test and combined test among others enable verification of correct performance.



### **Promotion**



By registering compatible product information, products can be published on the CLPA website.





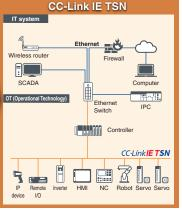
# Adopts TSN technology, significantly increasing the performance and functions of CC-Link IE

By adopting TSN (Time-Sensitive Networking), which achieves real time communication by time sharing, different networks can coexist on a single cable. Also, this efficient protocol will achieve high speed, accurate control.

### Integration of networks

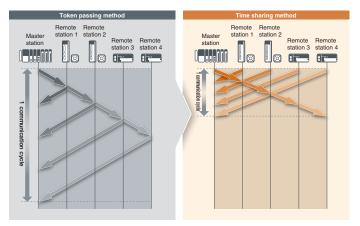
Integrate multiple OT and IT networks. Increase system structure flexibility and reduce wiring cost.

# CC-Link IE Gentral CC-Link IE Gentral CC-Link IE Gentral CC-Link IE Gentral P Remote Inverter HMI NC Robot Servo Servo device IO



### Dramatic reduction of communication cycles

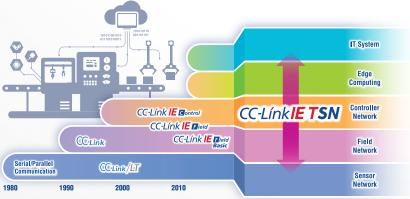
Shorten cyclic data update time with time sharing. This simultaneously transmits and receives input and output communication frames in both directions by using network time synchronization.



### Roadmap

- ©"CC-Link"- the open fieldbus originally developed by global automation leader Mitsubishi Electric.
  - "CC-Link IE"- the first gigabit Ethernet based industrial open network, enabling seamless data transmission from IT to OT.
  - "CC-Link IE TSN"- the first to combine open gigabit Ethernet bandwidth with Time-Sensitive Networking (TSN).

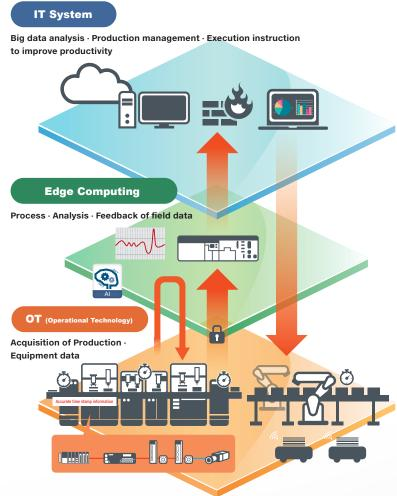
For more than 20 years since the CLPA was established in 2000, the CC-Link Family has evolved into networks that seamlessly connect from the sensor level to the controller level and further to enable OT/IT convergence.





Accelerate smart factory construction with TSN technology. The first in the world applying TSN technology to open industrial Ethernet.

## CC-Link**IE TSN**Open the Future of Connected Industries



### 1 Accurate time stamp information and advanced analysis

- Collection of field data with accurate time stamp information
- Improvement of analysis accuracy by application using Al

### 2 Network integration

- Coexistence of multi-protocol on a single trunk
- Realize FA layer real time control and IT layer seamless communication at the same time
- Construct general communication, motion communication and safety communication on a single network

### 3 Realization of advanced motion control

- Fast and high accuracy synchronization control
- Optimize device performance by combining different communication cycles

### 4 Utilization of wireless network and 5G

- Layout-free production line construction
- Wiring-free system construction

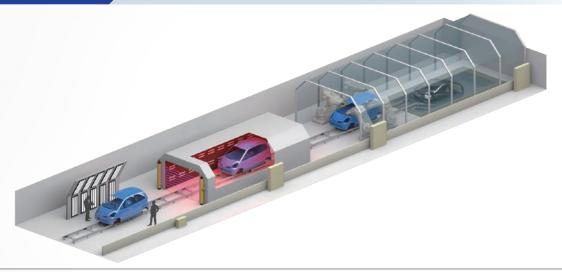
### Compatibility of FA(OT)-IT integration and security

- Build a stable security environment
- Expansion of devices and services compatible with security

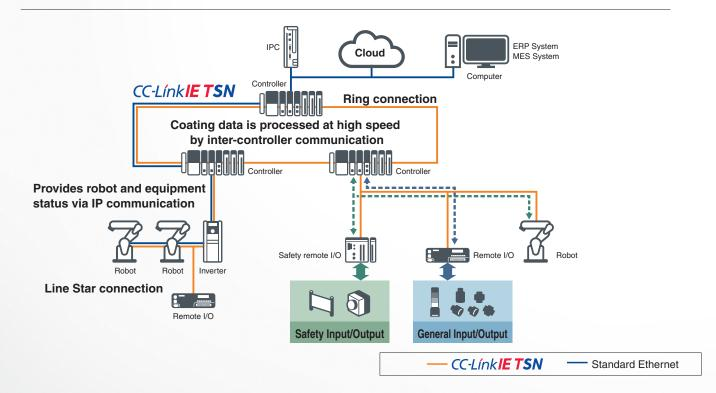


### Use cases

### CASE 1 Automotive (Paint shop)



- ©Communicates both safety and non-safety communication on a single network
- ©Flexible cabling supports line/star/ring topology
- Supports from controller level downwards, handling large amounts of data for plant monitoring on the same line



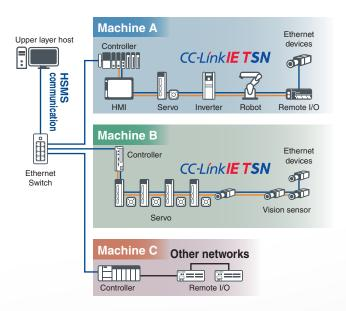


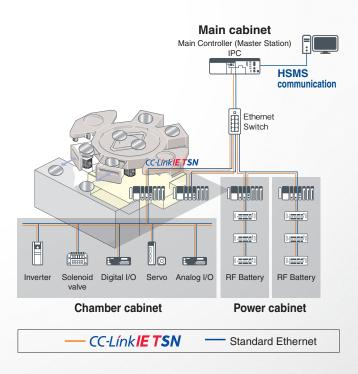
### CASE 2

### Semiconductor process tool



- OProvides rapid communications to handle large amounts of recipe and traceability data
- ODoes not affect operational communication determinism while co-existing with HSMS communication
- ©Ethernet devices communicate directly with the host on the upper layer
- ©Use current design assets by implementing a software protocol stack on top of the main controller (Master Station) IPC







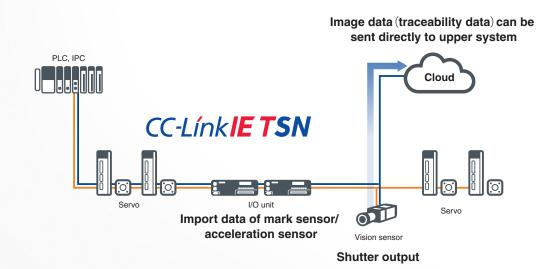
### Use cases

### CASE 3

### Printing machine



- ©Vision system integration. Combine vision system IP traffic on the same network as motion control data while communicating with upper systems.
- OHigh speed, accurate servo system





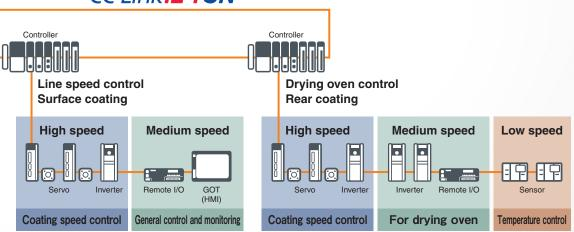
### CASE 4

### Lithium ion battery manufacturing machine



- ©High accuracy control synchronization for multiple combined servo and inverter axes.
- ©Increase machine performance by combining fast communication cycle devices (e.g. servo) with slower devices (e.g. inverter).





Cyclic communication is enabled by suppressing the effect of each device station's performance response.

— CC-Línk**IE TSN** 

# Network List

### **Ethernet Based Network**

### CC-Línk IE TSN

TSN technology makes it possible to mix different networks on the same trunk line and provide real-time communication through time synchronization. Thus, the motion control capabilities have been significantly enhanced.

### CC-Línk | Field Basic

CC-Link IE communication using general-purpose Ethernet technology can be easily applied to small-scale equipment not requiring high-speed control. This is easy to use and develop. Cyclic communication on the CC-Link IE Field network can be realized by software implementation alone.

### CC-Link | Control

The industrial Ethernet network that realizes high reliability by duplexing the transmission path. The core network that bundles each field or motion network and provides controller-level distributed control with gigabit speed high data capacity.

With the newly added safety communication function, safety data can be shared between controllers.

### CC-Línk | Field

The new industrial Ethernet field network for intelligent manufacturing systems. Provides real-time integrated distributed control of I/O while also linking numerous networks at gigabit speed.

The safety communication function and motion communication function have been recently added, allowing systems to be configured easily.

### Serial Based Network

### CC-Link CC-Link Safety

CC-Link is the existing fieldbus network for typical field control applications. CC-Link Safety is specialized for use to meet demanding safety network requirements.

### **Common Protocol**



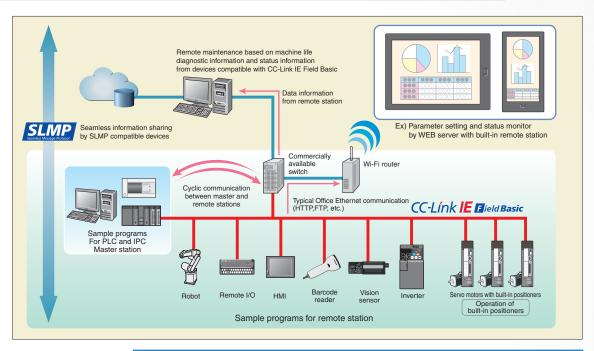
The SLMP (Seamless Message Protocol) is a common protocol for realizing system management and operation regardless of the differences between networks. SLMP ensures direct transmission of information between production site and IT systems and facilitates extensive information sharing.

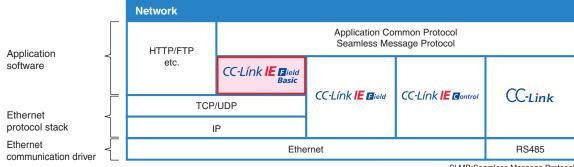




### CC-Línk | Realizing CC-Link IE communication using general-purpose Ethernet on field networks applicable to small-scale equipment

CC-Link IE communication using general-purpose Ethernet technology. This can easily be applied to small-scale equipment not requiring high-speed control and is easy to use and develop. Cyclic communication on the CC-Link IE Field network is realized by software.





SLMP:<u>Seamless Message Protocol</u>

Cyclic communication on CC-Link IE Field network is realized by software.

The system can be developed quickly, and a wide lineup of applicable devices can be developed easily.

The communication can be done simultaneously

with standard Ethernet TCP/IP communication (HTTP, FTP, etc.).

○Wiring for control is not required, and the Ethernet network can be unified.

The master station can be easily realized on an IPC or personal computer.

The master station can be realized without a dedicated interface board.

\*Cyclic communication is implemented as application software with Ethernet based sample source code.

A field network system compatible

with standard Ethernet communication can be constructed at low cost.

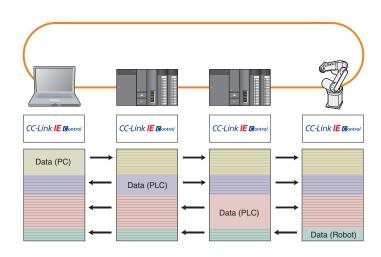


### | CC-Línk | A wide factory backbone network utilizing gigabit Ethernet technology.

CC-Link IE Control is designed to ensure a highly reliable network through the use of full duplex fiber optic transmission paths, delivering high-speed, high-capacity distributed control. It's the backbone network that provides assured control of each field network.

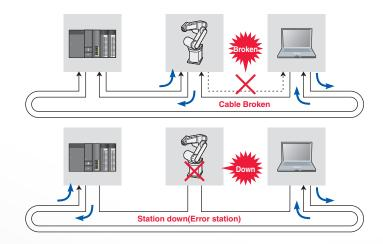
### Network shared memory for cyclic communication with ultra high speed & ultra large capacity

- ©To achieve stable communication independent of transmission delay, CC-Link IE Control adopts a token passing protocol for data transmission control.
- ©Each controller passes data to the network shared memory only when it has the token, ensuring fully deterministic and high speed real-time communication.



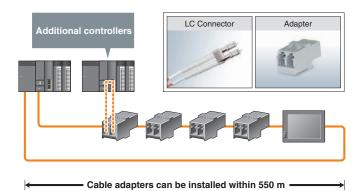
### High speed & reliability by redundant fiber optic loop technology

- OBy adoption of redundant loop topology, each station continues communication by looping back upon detection of a broken cable or station error.
- ©This integrated redundancy is provided without additional equipment and without increasing network cost.



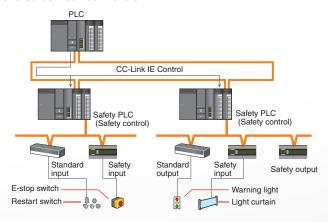
### Adoption of standard Ethernet cables, connectors and adapters

- Worldwide availability of standard Ethernet cabling and parts by using standard Ethernet technology.
- By using cable adapters, wiring debugging and installation can be started even if all the equipment in the line has not been fully installed.
- ■IEEE802.3z (1000BASE-SX)
- ■LC connector (IEC61754-20)



### IEC61508 SIL3 IEC61784-3 (2010) Compliant Safety Communication Function

The safety communication function has been added to the CC-Link IE Control network allowing safe communication to be shared between controllers.





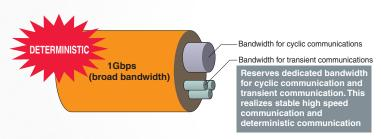


Ultra-high-speed ... supremely useable ... seamless ... and fully compatible with the Ethernet standards
We've brought the benefits of "Gigabit & Ethernet" to the field level!

CC-Link IE Field is an ultra high speed & ultra large capacity network, which provides both synchronous deterministic (cyclic) and asynchronous on-demand messaging (transient) communication. I/O control, motion control and safety functions can be combined seamlessly.

### Ultra High Speed

- OGigabit transmission and real-time protocol enables easy and reliable data communication and remote I/O communication independent of
- OHigh-speed communication for management information of devices and trace information as well as the transmission of control data.



### **Ethernet Cable and Connector**

- OSince the physical and data link layers of the CC-Link IE Field network use standard Ethernet technology. conventional cables, switches and hubs can be used.
- The availability of materials and selection of equipment for the network installation and maintenance are enhanced.

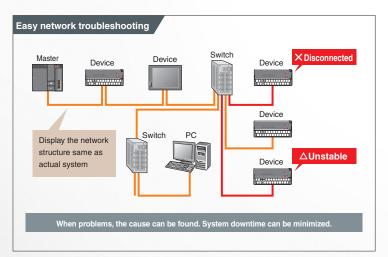


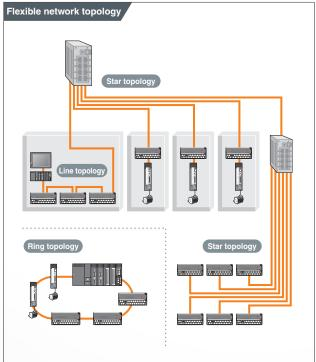




### Easy Networking

- OFlexible network topology (ring, line and star are all possible)
- The network shared memory allows communication among controllers and field devices.
- ©Easy configuration and network diagnostics enable a total engineering cost reduction from system start-up to maintenance.





### Seamless Networking

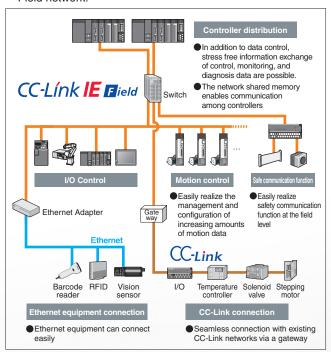
- CC-Link IE Field can access field devices directly with remote engineering tools across the network hierarchy.
- Devices can be monitored or configured from anywhere in the network, which increases engineering efficiency with remote management.

### IEC61508 SIL3 IEC61784-3 (2010) Compliant Safety Communication Function

- The safety communication function has been added to the CC-Link IE Field network allowing safety communication at the field level.
- Allows flexible configurations of safety and general PLCs on a single network.

### Motion communication function capable of highly accurate synchronous communication

- OHighly accurate synchronization is possible by compensating for the delay time in propagating data from the master station to the device station.
- Able to combine not only required device synchronization, but also the information of I/O and sensors for which synchronization is not required, on the same CC-Link IE Field network







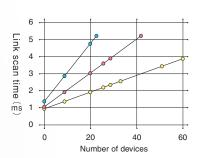
### CC-Link | CC-Link obtains SEMI certification. The open field network as a global standard

CC-Link is the high-speed field network able to simultaneously handle both control and information data. With a high communication speed of 10 Mbps, CC-Link can achieve a maximum transmission distance of 100 meters and connect to 64 stations

### High-speed and Highly Deterministic Input-Output Response

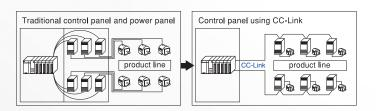
In addition to high speed 10 Mbps operation, CC-Link is extremely deterministic. Being able to rely on a predictable, unvarying I/O response allows system designers to provide reliable, real-time control.

- Link scan time (at communication speed of 10 Mbps)
- Only remote I/O connected
- Only remote Device connected (Each occupy one station)
- Only Local/ Intelligent Device connected (Each occupy one station)



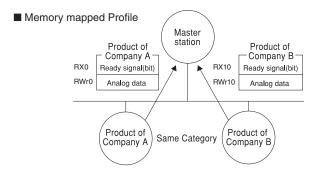
### Efficiency through Reduced Wiring

CC-Link significantly reduces the amount of control and power wiring needed in today's complex production lines. It reduces wiring and installation costs, minimizes the work needed to accomplish the wiring and drastically improves maintenance operations.



### CC-Link Provides Compatibility between Multiple Vendor Products

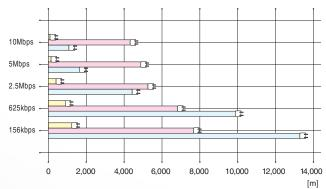
CLPA provides a "memory mapped profile" that defines data for each product type. This definition includes the control signal and data layout (addressing). Multiple vendors can develop CC-Link compatible products to match this "profile". Users are then able to easily change from one product brand to another without needing to change connections or control programs.



### Easy to Extend Transmission Distance

The maximum overall cable length is 100 meters when 10 Mbps is selected. This length can be extended to 1.2 km when the network speed is 156 Kbps. The use of cable repeaters and optical repeaters allows even greater distances to be covered. CC-Link supports large-scale applications and reduces the work needed for wiring and device installation.

#### ■ CC-Link transmission distance

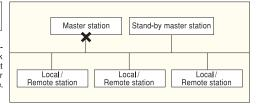


### CC-Link Realizes High Reliability with an RAS Function.

The RAS (Reliability, Availability, Serviceability) function is another of CC-Link's features. Functions including stand-by master, detach ment of device stations, automatic return, testing and monitoring provide a high reliability network system and allow the system down time to be minimized.

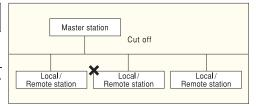
#### Stand-by Master Function

Using CC-Link, a Standby Master station can assume control of network communications in the event the Primary Master station becomes inoperable.



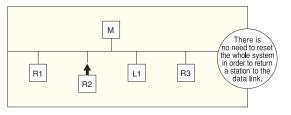
#### Slave Station Detachment Function

In the event that a slave station stops communicating, CC-Link allows communication to continue with all other stations.




#### Automatic Return Function

CC-Link automatically returns a detached station to full network operation when the fault is corrected.



Testing and Monitoring Function This function monitors data link status, and conducts a series of hardware and circuit tests.



### • How to become a member

Would you like to improve your FA, BA, and PA devices by making them compatible with the CC-Link Family? Are you interested in open FA devices that satisfy international standards? CLPA will support you by promoting related technologies and holding exhibitions and seminars in Japan and overseas.

○ How to apply for a membership: Please access from our website.※FA:Factory Automation / BA:Building Automation / PA:Process Automation



https://www.cc-link.org



( Japan · China · Europe · Americas · Korea · Taiwan · ASEAN · India · Turkey · Mexico · Thailand )

#### CC-Link Partner Association

6F Ozone-front Building, 3-15-58, Ozone, Kita-ku, Nagoya

462-0825, Japan

TEL: 052-919-1588 FAX: 052-916-8655 https://www.cc-link.org E-mail:info@cc-link.org